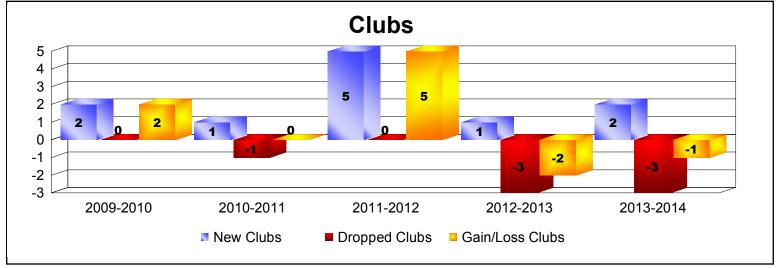
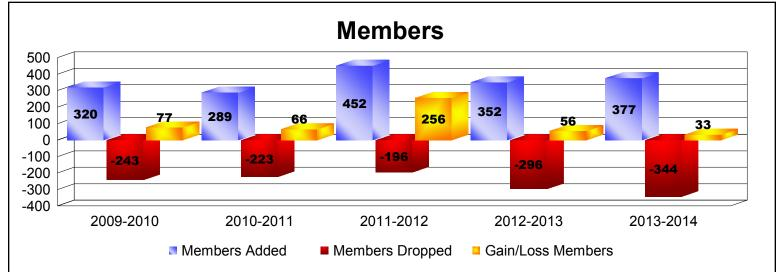
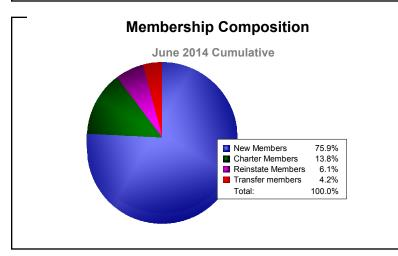
District LC 8

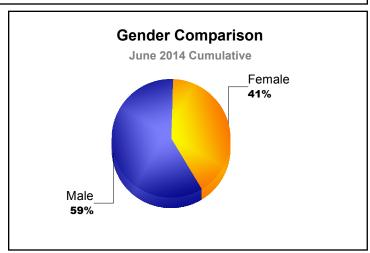
As of June 2014 Cumulative

Year	New Clubs	Dropped Clubs	Gain/ Loss Clubs	New Members	Charter Members	Reinstate Members	Transfer Members	Total Member Added	Total Members Dropped	Gain/ Loss Members
2009-2010	2	0	2	267	42	10	1	320	-243	77
2010-2011	1	-1	0	240	35	8	6	289	-223	66
2011-2012	5	0	5	312	127	13	0	452	-196	256
2012-2013	1	-3	-2	302	25	18	7	352	-296	56
2013-2014	2	-3	-1	286	52	23	16	377	-344	33
Average	2	-1	1	281	56	14	6	358	-260	98









MBR0065 Page 1 of 1 9/2/2014 12:29:16PM